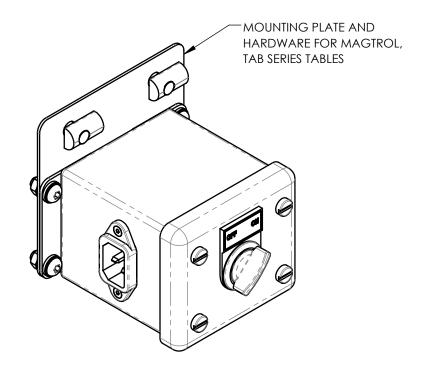
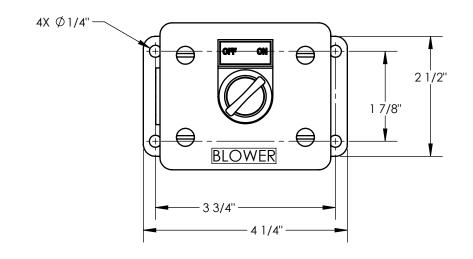
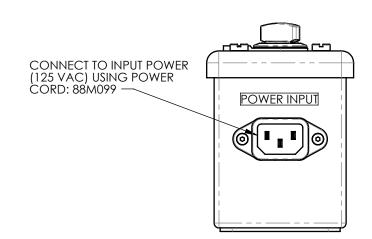
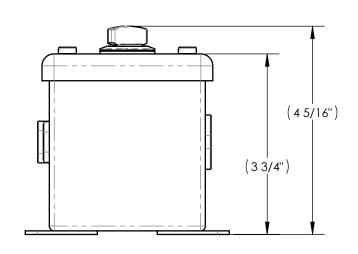
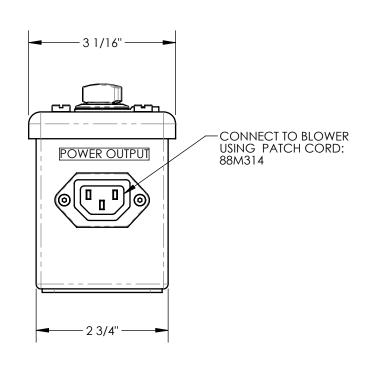
## **SOLID MODEL AVAILABLE**











## **INSTALLATION DRAWING**

MATERIAL:	DESIGN	AJC	12/19/14	1		MAGTROL INC.	
-	DRAWN	AJC	12/19/14			GARDENVILLE PKW	
FINISH:	CHECKED	JEF	12/30/14		BUI	FFALO, NEW YORK 1422	4-1322
THIRD ANGLE PROJECTION	UNLESS OTHERWISE SPECIFIED: DIMENSIONS ARE IN INCHES DIAMETERS CONCENTRIC: .003 TIR FACES PERPENDICULAR: .003 INTERPRETATION PER ASME Y14.5M-1994 REMOVE ALL BURRS AND BREAK SHARP EDGES .005/.010 X 45° INSIDE CORNERS TO BE R .02 MAX TOLERANCES:			REMOTE SWITCH BOX, BLOWER			
THIS DRAWING AND SPECIFICATION CONTAINS PROPRIETARY INFORMATION TO MAGTROL INC. ANY DISCLOSURE				RSB-1			REV B
OR REPRODUCTION OF THIS DOCUMENT WITHOUT WRITTEN AUTHORIZATION FROM MAGTROL INC. IS EXPRESSLY PROHIBITED	.XX ± .XXX ±	.01 X/Y ±	10	B	SCALE 1:2	SHEET #	•