

SGS-350 SERIES STRAIN GAUGE SIMULATOR

FEATURES _____

Power Supply: 5 ... 10 V DC

Sensitivity: 0...2mV/V

Linearity: 0.5%

• Impedance: 350 Ohms

10-turn Potentiometer (with counter)

Aluminum Housing

Single and dual channel versions available



Fig. 1: SGS-350 | Strain Gauge Simulator (1 Channel)

DESCRIPTION _____

The Magtrol SGS-350 is a strain gauge bridge simulator made entirely with passive components and an aluminum housing designed for use in extremely harsh environments.

The SGS-350 can be used in place of a strain gauge sensor with 0...2mV/V sensitivity, in order to test or calibrate an LMU 210 Series Load Monitoring Unit (or other model), including threshold overload testing.

The SGS-350 can be supplied with 5...10 VDC power supply.

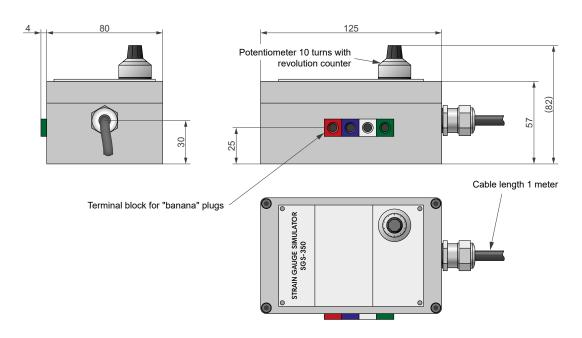
APPLICATIONS _____

Combined with an LMU 210 Series - Load Monitoring Unit, the strain gauge simulator allows operational tests and settings to be preformed prior to use on site.

Its aluminum housing provides the SGS-350 with reinforced protection and allows it to be used in particularly harsh environments.

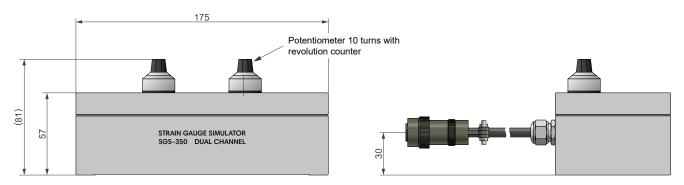
The dual-channel version simulates sensor settings with redundant strain gage bridges.

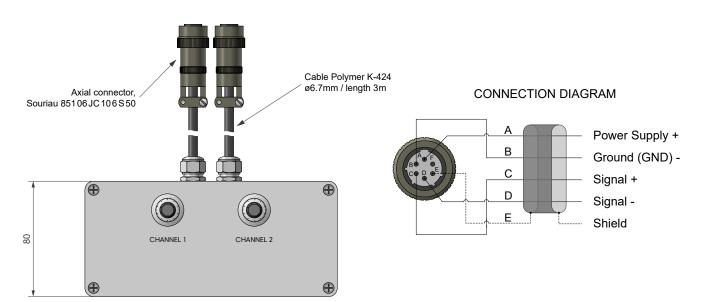
DIMENSIONS (1 CHANNEL) _____





DIMENSIONS (2 CHANNELS) _____





BLOCK DIAGRAM

TEST CONFIGURATION

The simulator requires 5...10 VDC, supplied through a cable from the LMU or banana jacks* (red and blue connector) from an external source. *only SGS-350, 1 channel

The potentiometer can adjust the Load Monitoring Unit by simulating the load applied to the sensor installed on the site.

The Load Monitoring Unit is set in the workshop or laboratory with the same values as would be provided by the sensor located on the site (see example aside).

The SGS-350 can simulate loads for sensor sensitivity ranging $0\dots 2\,\text{mV/V}$.

EXAMPLE OF USE

To 100 t sensor with a sensitivity of 1.5 mV/V we want to simulate a load of 35 t. The potentiometer is set to P % of full scale using the formula:

$$P = \frac{K}{2} \cdot \frac{R}{N} \cdot 100$$

P = % adjustment of the potentiometer

K = sensitivity of the sensor

R = load sensor

N = nominal value of the sensor

In our example:

$$P = \frac{1.5}{2} \cdot \frac{35}{100} \cdot 100 = 26.25$$

P = 26.25% wich means we need to turn the 10 revolution potentiometer, by 2.6 turns.

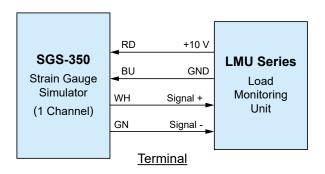


CONNECTION (1 CHANNEL) _

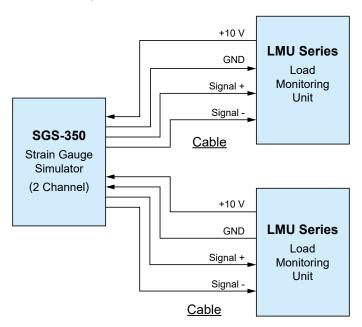
LMU CONNECTED BY CABLE

RD +10 V **SGS-350** ΒU GND Strain Gauge Measuring Simulator Device WH Signal + (1 Channel) GN Signal -**Terminal** S S S $^{\mathsf{M}}$ BU RD +10 V **LMU Series GND** Load Signal + Monitoring Unit Signal -Cable

LMU CONNECTED WITH TERMINAL



CONNECTION (2 CHANNELS) _



ORDERING INFORMATION.

ORDERING NUMBER 254-350-000-01X: 1-channel model 12X: 2-channel model

Example: Strain gauge Bridge Simulator SGS-350 Series, 1 channel would be ordered as 254-350-000-01X.

©2024 MAGTROL | Due to continual product development, Magtrol reserves the right to modify specifications without forewarning

Page 3 / 3



DATASHEET